## 7. Four Little Horses

## (MARCUS, CHILDREN, CATHERINE)

MARCUS: You asked earlier what they're learning. Behold: the four times tables. Children learn through movement, through rhythm, much better than from books.

Michael Johnson

CATHERINE: I'm not all about books. Come on. I'm watching.

MARCUS gestures to the CHILDREN to form a large ellipse. He then bends over and makes horse jockey movements. He faces left and gestures to CATHERINE and The CHILDREN to follow suit.

MARCUS: (To CATHERINE) This is the "rhythmic" part of the Main Lesson.

EVERYONE imitates MARCUS's movements as he gallops in place for three beats, and on the fourth beat, hops one step.




© 2022 Zubsongs, Ltd.

\* For this number, the staff for Children Group 1 is abbreviated O. and the staff for Children Group 2 is abbreviated CHA. 63











Two of the CHILDREN break formation. One stands outside the circle and the other inside as they face each other and raise their arms to form an arch. The other CHILDREN maintain the ellipse formation, but gallop in place for three beats, and on beat four step through the arch. For each child that passes under the arch, ALL shout a multiple of four and clap.

On "sixteen" everyone raises their arms and waves their hands as if crossing a finish line.



ALL resume singing and galloping in an ellipse under the arch until OPHÉLIE interrupts.













During the following: The CHILDREN step in place in a circle and hold up numbers on their fingers from zero to nine. The CHILD in the middle—the first time MARCUS, and then CHARLOTTE, see script pg. 42—runs to the "zero" child, calls out "Zero!" and directs the "zero" child to pinch the loose end of the yarn. He then dances over to the "four" child, unspooling the yarn, creating a taut line of red yarn between the two children and repeats the same actions, calling out "Four!" The child repeats this with every multiple of four, unspooling the yarn, until he reaches zero again and calls out "Twenty!"





After the first repetition, on the number twenty, the CHILDREN have made a star shape in the center of the circle with the red yarn. MARCUS signals to everyone to raise up the star shape. When the star shape is raised up, the CHILDREN walk in a circle. MARCUS motions for another child to come into the circle and dance under the rotating star, retracing CHARLOTTE'S path through the moving circle, starting his count at 24 and continuing.



Repeat until MARCUS claps to stop the activity.

69

cue: MARCUS Alright! To the Rest!

MARCUS: Lovely! Look at the beautiful star you've made! Sit down, Charlotte, honey. Hold up the star, children. That's it! The CHILDREN laugh and dash off to different activities. CATHERINE indicates a place for OPHÉLIE to go and be calm.

